
## Writing Trait: Ideas

Learning Intentions:

- establish a clear understanding of the importance of **details** while creating and writing;
- providing positive, descriptive feedback to peers carol.walters@sd71.bc.ca



## **Before Reading**

Before reading, make some cookie connections ~ favourite types of cookies, baking memories, experiences decorating cookies etc. Hopefully students won't get too hungry to focus on the rest of this lesson!

Invite students to think about parts of a story (characters, setting, problem, solution). Who might the main character of this story be? Where could this story take place? What might the problem be? And what are possible solutions?

During Reading

You may want to listen to Robert Munsch telling this story <u>https://www.youtube.com/</u> <u>watch?v=5SRGBzP4kms</u> or read it yourself. Either way, Munsch books require lots of animation of voice!

Pause during reading offering opportunities for students to make connections, predictions, ask questions or make inferences.

## After Reading

Some playdough is in order! Have students create a round, flat cookie with a solid colour of playdough. From there, decorations and sprinkles are the next step. These are the details that turn a plain cookie into a fabulous temptation.

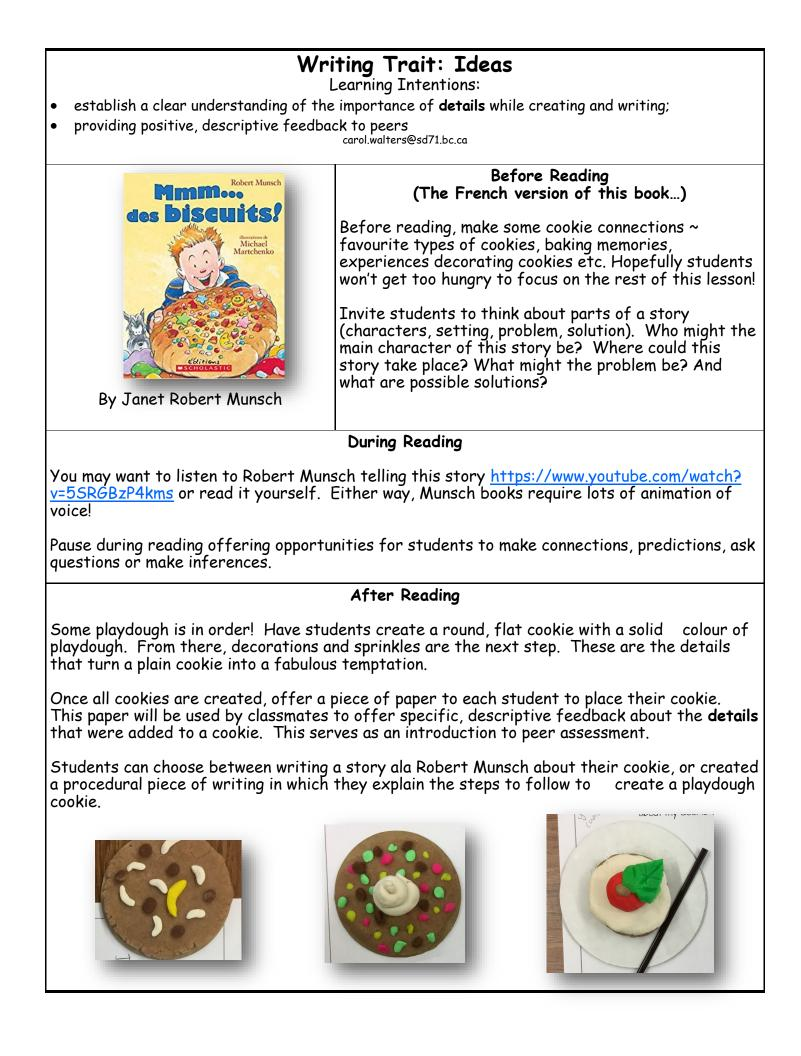
Once all cookies are created, offer a piece of paper to each student to place their cookie. This paper will be used by classmates to offer specific, descriptive feedback about the **details** that were added to a cookie. This serves as an introduction to peer assessment.

Students can choose between writing a story ala Robert Munsch about their cookie, or created a procedural piece of writing in which they explain the steps to follow to create a playdough cookie.









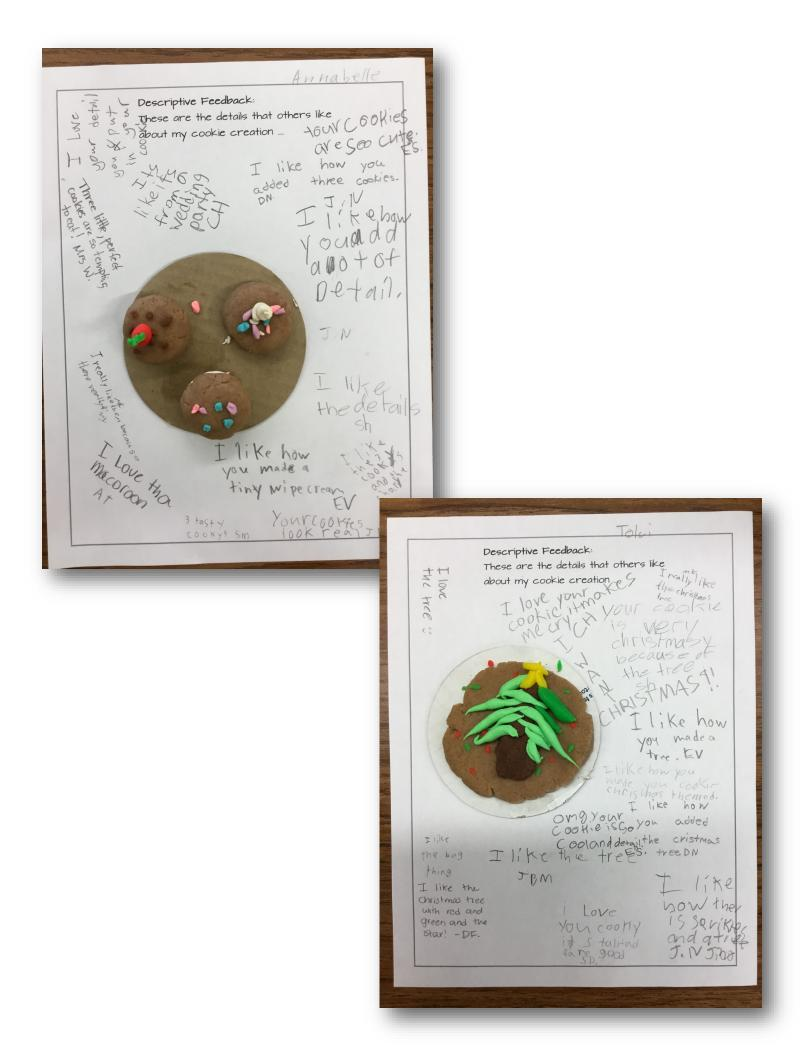
Descriptive Feedback: aunt 50 reality like I the charr Sm JIN like how you top. EV Your cookie hos a very real looking being on top Miss. O OV

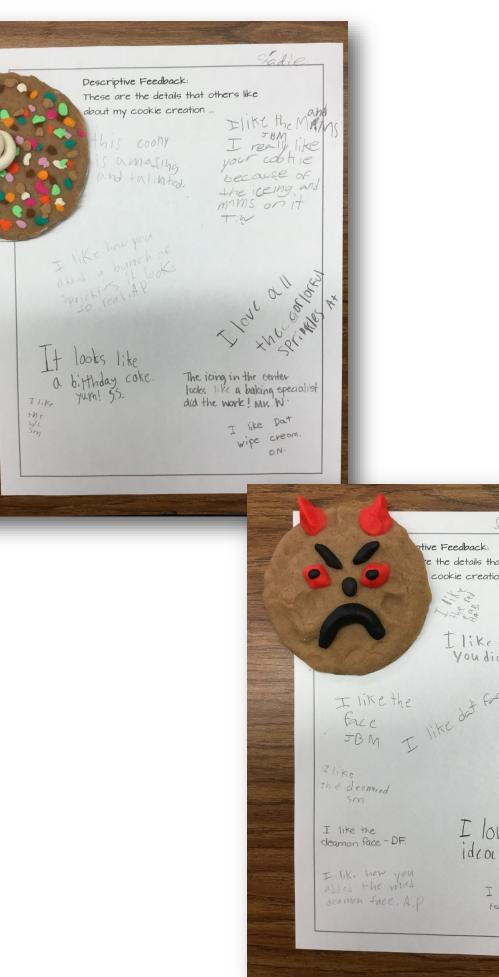
Descriptive Feedback:

These are the details that others like about my cookie creation ....

Rétroaction Descriptive :

Voici les détails de ma création que les autres ont aimés....





e the details that others like cookie creation .... row halloweenish Ilike lite to detail You did a face Sh EV like dat face HAN I like the the eyebrons The devil of cooties... Im Scard to eatit.s.s. I love the devil ideor At I like the satin Face NI-DN

Descriptive Feedback: These are the details that others like about my cookie creation .... I liked how you The the cholota and Chocolate chipser I Love cooty I like you becas it has tanangadded a bannana. W and y Lov bannangadded a bannana. W It looks like it of I like that your has vahilla bits.ss. I like that your Cooie is cutees. I love how you mad a bannona At I like the banhang . 17 1001 I like the Justice banana itze very kinige Descriptive Feedback: These are the details that others like about my cookie creation .... T think You coolfy is amasing Tts Lt's very Lt's very Unige Love the I Love the book wipe cream the wint The the the dark spots JOVE the Wipe It has mint and whip cream.ss Steam At I love the I like how Jetails you added the sh I like the WCSM









Thumbprint Cookies

















